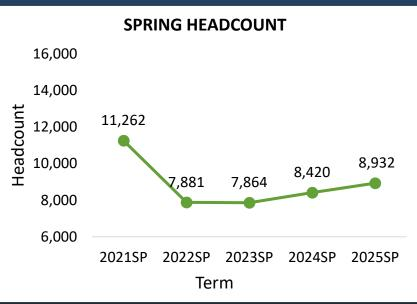

## SOUTHEAST CAMPUS 2025SP



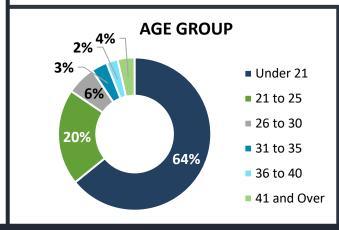


## STUDENT DEMOGRAPHICS

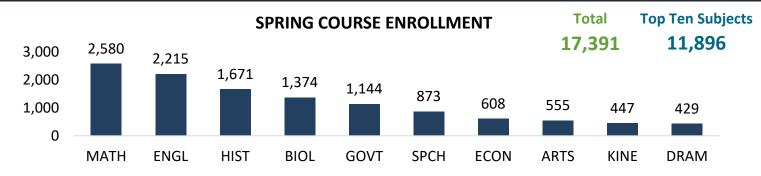


## Female Male 57% 43%

**GENDER** 



## **COURSE ENROLLMENTS**



Source: ST Student Enrollment Data (Census Day) - Credit Type N excluded

Office of Institutional Research

